



Available online at www.sciencedirect.com



Nuclear Physics B 984 (2022) 115959



www.elsevier.com/locate/nuclphysb

Renormalization group improvement of the effective potential in a (1 + 1) dimensional Gross-Neveu model

A.G. Quinto^{a,b,*}, R. Vega Monroy^b, A.F. Ferrari^c

^a Departamento de Física y Geociencias, Universidad del Norte, Km. 5 Vía Antigua Puerto Colombia, Barranquilla 080020, Colombia

^b Facultad de Ciencias Básicas, Universidad del Atlántico Km. 7, Via a Pto. Colombia, Barranquilla, Colombia ^c Centro de Ciências Naturais e Humanas, Universidade Federal do ABC–UFABC, Rua Santa Adélia, 166, 09210-170, Santo André, SP, Brazil

> Received 20 September 2021; received in revised form 25 July 2022; accepted 31 August 2022 Available online 9 September 2022 Editor: Stephan Stieberger

Abstract

In this work, we investigate the consequences of the Renormalization Group Equation (RGE) in the determination of the effective potential and the study of Dynamical Symmetry Breaking (DSB) in an Gross-Neveu (GN) model with N fermions fields in (1 + 1) dimensional space-time, which can be applied as a model to describe certain properties of the polyacetylene. The classical Lagrangian of the model is scale invariant, but radiative corrections to the effective potential can lead to dimensional transmutation, when a dimensionless parameter (coupling constant) of the classical Lagrangian is exchanged for a dimensionful one, a dynamically generated mass for the fermion fields. For the model we are considering, perturbative calculations of the effective potential and renormalization group functions up to three loops are available, but we use the RGE and the leading logs approximation to calculate an improved effective potential, including contributions up to six loops orders. We then perform a systematic study of the general aspects of DSB in the GN model with finite N, comparing the results we obtain with the ones derived from the original unimproved effective potential we started with.

© 2022 The Author(s). Published by Elsevier B.V. This is an open access article under the CC BY license (http://creativecommons.org/licenses/by/4.0/). Funded by SCOAP³.

Corresponding author.

https://doi.org/10.1016/j.nuclphysb.2022.115959

0550-3213/© 2022 The Author(s). Published by Elsevier B.V. This is an open access article under the CC BY license (http://creativecommons.org/licenses/by/4.0/). Funded by SCOAP³.

E-mail addresses: aquinto@uninorte.edu.co (A.G. Quinto), ricardovega@mail.uniatlantico.edu.co (R. Vega Monroy), alysson.ferrari@ufabc.edu.br (A.F. Ferrari).

1. Introduction

In quantum field theory Dynamical Symmetry Breaking (DSB) is a key mechanism that has applications in particle physics and condensed matter systems [1-3], where quantum corrections are entirely responsible for the appearance of nontrivial minima of the effective potential. In the case of particle physics, for example, we have a Higgs mechanism playing a fundamental role in the Standard Model: in this case, the symmetry breaking requires a mass parameter in the treelevel Lagrangian, but Coleman and Weinberg (CW) demonstrated [4] that spontaneous symmetry breaking may occur due to radiative corrections even when this mass parameter is absent from the Lagrangian (which is, therefore, scale invariant). For the study of the CW mechanism, we need to calculate the effective potential, a powerful tool to explore many aspects of the low-energy sector of a quantum field theory. In many cases, the one-loop approximation is good enough, but it can be improved it, by adding higher order contributions in the loop expansion. A standard tool for improving a perturbative calculation performed up to some loop level is the Renormalization Group Equation (RGE) which, together with a reorganization of the perturbative results in terms of leading logs, have been shown to be very effective [5-10]. We refer the reader to section 3 in [8] for a short review of the method, and [11-15] for some of the interesting results that have been reported with the use of the RG improvement.

The Gross-Neveu (GN) model with N = 2 fermions has great relevance in the study of the polyacetylene, $(CH)_x$, which is a polymer with conductive properties which are acquired through doping [16]. Polyacetylene is a straight chain that can have two forms, trans and cis. The trans form (trans-polyacetylene), which is the most stable, has a doubly degenerate ground state. These circumstances allow the existence of topological excitations, which entails a great phenomenological richness in this type of models. In [3,17] it was shown that in the continuous limit, and in the approximation where the dynamical vibration of lattice (phonons) is ignored, the metal-insulator transition in the polyacetylene can be described by the GN model in N = 2. In addition, the polyacetylene exhibits some remarkable effects, such as the Peierls mechanism [18], which is the generation of an energy gap for electrons through the coupling with phonons. This mechanism is analogous to the Yukawa interaction in the Standard Model.

The GN model can be seen as an effective low energy theory for the polyacetylene. This was shown by the Takayama-Lin-Liu-Maki (TLM) model [17], where the effective low-energy theories of the Su-Schrieffer-Heeger (SSH) model [19] are described by a theory of four fermions fields in (1 + 1) dimensions. In this model the behavior of the energy band (gap) Δ is described as,

$$\Delta = W \exp\left(-\pi v_f w_Q^2 / g_{TLM}^2\right),\tag{1}$$

where W is the width of the energy band, v_f is the Fermi velocity, w_g^2/g_{TLM}^2 is the coupling constant between the electron and phonons. If the adiabatic approximation is used in the TLM model, then it can be related to the GN model, and therefore, we can find an expression analogous to Eq. (1), which is related to the mass obtained in GN by symmetry breaking,

$$m = g_{GN}\sigma_0 = 2\Lambda \exp\left(-\pi/Ng_{GN}^2\right),\tag{2}$$

 σ_0 being a constant scalar field and Λ a renormalization scale, which is not a physical parameter, and therefore the only quantity that is measured is the mass, *m*. On the other hand, if we compare this with its analog, Eq. (2), Δ and *W* are parameters measured in $(CH)_x$. Now comparing (1) and (2) we can observe a relationship between the coupling constants, A.G. Quinto, R. Vega Monroy and A.F. Ferrari

Nuclear Physics B 984 (2022) 115959

$$g_{GN}^{2} = \frac{g_{TLM}^{2}}{2v_{f}w_{O}^{2}},$$
(3)

where we have replaced N = 2, which is the relevant value for the description of the polyacetylene.

Our goal here is to study, via radiative corrections, the generation of mass by DSB. In this case the mass will be obtained by

$$m_{\sigma}^{2} = \frac{d^{2}}{d\sigma^{2}} V_{\text{eff}}(\sigma) \Big|_{\sigma=\mu},$$
(4)

where μ is the renormalization scale introduced in our model by regularization, and $V_{\text{eff}}(\sigma)$ is the effective potential which is a function of the (classical) scalar field σ .

In this paper, we considered the three loops calculation of renormalization group functions and effective potential for the (1 + 1) dimensional GN model with finite N (that is to say, without recourse to the 1/N expansion) that have been described in [20]. The RGE is then used to improve this calculation, incorporating terms that originate from higher loop orders (up to six). Then, we study the DSB properties of the model using the unimproved (directly obtained by perturbative calculations) and RGE improved effective potentials, and we observe that the improvement of the effective potential leads to relevant differences in comparison with the unimproved one found in the literature.

There have been many studies of the (1 + 1) GN model in the literature, usually considering the 1/N expansion. In this regard, Ref. [21] presents a nice review of leading and sub-leading orders in this expansion, at finite temperature. The phase diagram for the model has been first established in Ref. [22], and recently revised by lattice computations [23–26]. Another recent study of this phase diagram, using mean-field techniques, is presented in [27]. Finally, studies using the functional renormalization group have also been reported [27]. Our approach is complementary, for not resorting to the 1/N expansion, thus being particularly adequate for models with small N; on the other hand, it is inherently perturbative. It is also interesting to notice that we work at zero temperature and chemical potential, so we investigate a single point in the phase diagram that was discussed in the above-mentioned works. But, at this single point, we are able to perform calculations analytically. Generalizations for finite temperature and chemical potential are possible, but not trivial, and are left for future works.

This paper is organized as follows: in section 2 we present our model with the renormalization group functions and unimproved effective potential found in the literature. In section 3 we calculate the improvement of effective potential using the standard approach of RGE, and section 4 is devoted to study DSB in our model. In section 5 we present our conclusions and future perspectives.

2. Renormalization group functions and unimproved effective potential for Gross-Neveu model

We start with the Euclidean formulation of the massless (1 + 1) dimensional GN model studied by Luperini and Rossi [20] whose Lagrangian with N fermions fields and U (N) symmetry is,

$$\mathcal{L}_1 = \overline{\psi} \partial \psi - \frac{1}{2} g \left(\overline{\psi} \psi \right)^2.$$
(5)

This model has a discrete γ_5 invariance $\psi \to \exp\left[(\pi/2)\gamma_5\right]\psi$, whose spontaneous breakdown leads to a nonzero vacuum expectation value $\langle \bar{\psi}\psi \rangle$ and thus to a dynamical mass generation [1]. Also, the model is known to be asymptotically free in two dimensions, and can be extended to,

$$\mathcal{L}_2 = \bar{\psi} \partial \psi + \sigma \bar{\psi} \psi + \frac{1}{2} \frac{\sigma^2}{g} - \frac{1}{2} h \left(\bar{\psi} \psi \right)^2, \tag{6}$$

where σ is the scalar field, ψ is the fermion field, g and h are dimensionless coupling constants that appear with the introduction of the auxiliary field σ , which carries the same quantum numbers as $\bar{\psi}\psi$, i.e. $\sigma = -g\bar{\psi}\psi$. The Lagrangians \mathcal{L}_1 and \mathcal{L}_2 are equivalent both at classical level (using the equations of motion for σ in (6) to obtain (5)) as well as at the quantum level, since a gaussian integration over σ in the partition function calculated from (6) leads to the same partition function derived by (5).

The renormalization group functions β and γ were calculated for this model up to three loop order (see the Ref. [20] for more details), and we quote the result,

$$\beta_g(g,h) = \beta_g^{(2)}(g,h) + \beta_g^{(3)}(g,h) + \beta_g^{(4)}(g,h),$$
(7)

where

$$\beta_g^{(2)}(g,h) = (1-2N)gh + (1-N)g^2,$$
(8a)

$$\beta_g^{(3)}(g,h) = \left(N - \frac{1}{2}\right)g^2h + \frac{1}{4}\left(2N - 1\right)g^3 + \frac{1}{4}\left(2N - 1\right)gh^2,\tag{8b}$$

$$\beta_{g}^{(4)}(g,h) = \frac{1}{16} \left(3 - 7N + 2N^{2} \right) g^{4} + \frac{9}{16} \left(1 - 3N + 2N^{2} \right) g^{2} h^{2} + \frac{3}{16} \left(3 - 8N + 4N^{2} \right) g^{3} h + \frac{1}{16} \left(3 - 10N + 8N^{2} \right) g h^{3}, \tag{8c}$$

$$\beta_h(g,h) = \beta_h^{(2)}(g,h) + \beta_h^{(3)}(g,h) + \beta_h^{(4)}(g,h), \qquad (9)$$

where

$$\beta_h^{(2)}(g,h) = gh + (1-N)h^2, \tag{10a}$$

$$\beta_h^{(3)}(g,h) = -\frac{1}{4}g^3 + \frac{1}{2}(N-2)g^2h + \left(N - \frac{5}{4}\right)gh^2 - \frac{1}{2}(1-N)h^3,$$
(10b)

$$\beta_{h}^{(4)}(g,h) = \frac{1}{16} (25 - 26N) gh^{3} + \frac{1}{8} (2 - N) g^{4} + \frac{1}{16} (19 - 12N - 4N^{2}) g^{3}h + \frac{1}{16} (7 - 9N + 2N^{2}) h^{4} - \frac{3}{16} (-11 + 9N + 2N^{2}) g^{2}h^{2}, \qquad (10c)$$

$$\gamma_{\sigma}(g,h) = \gamma_{\sigma}^{(1)}(g,h) + \gamma_{\sigma}^{(2)}(g,h) + \gamma_{\sigma}^{(3)}(g,h), \qquad (11)$$

where

$$\gamma_{\sigma}^{(1)}(g,h) = -\frac{1}{2}g + \left(N - \frac{1}{2}\right)h,$$
(12a)

$$\gamma_{\sigma}^{(2)}(g,h) = \frac{1}{8} (1-2N) g^2 + \frac{1}{4} (1-2N) gh + \frac{1}{8} (1-2N) h^2,$$
(12b)

$$\gamma_{\sigma}^{(3)}(g,h) = \frac{9}{32}(2N-1)g^{2}h + \frac{1}{32}\left(-3 + 10N - 8N^{2}\right)h^{3} - \frac{3}{32}\left(3 - 8N + 4N^{2}\right)gh^{2} + \frac{1}{32}\left(-3 + 4N + 4N^{2}\right)g^{3},$$
(12c)

and

$$\gamma_R(g,h) = \gamma_R^{(1)}(g,h) + \gamma_R^{(3)}(g,h), \qquad (13)$$

with

$$\gamma_R^{(1)}(g,h) = N g,$$
 (14a)

$$\gamma_R^{(3)}(g,h) = \frac{3}{16} (1-2N) Ng^3 + \frac{3}{8} (1-2N) Ng^2 h + \frac{3}{16} (1-2N) Ngh^2.$$
(14b)

In the previous equations, the superscript mean the global power of coupling constant in each term. This notation will be usefull to organize the terms for the calculation of the improved version of the effective potential, in the next section.

The effective potential was also calculated up to three loops, in the minimal subtraction (MS) scheme, as follows,

$$V_{\rm eff}^U(\sigma) = \frac{\sigma^2}{2g\,\pi} S_{\rm eff}^U(\sigma; g, h, L)\,,\tag{15}$$

with

$$\begin{split} S_{\text{eff}}^{U}(\sigma;g,h,L) &= A^{(0)} + A^{(1)} + A^{(3)} + \left(\frac{3}{16}\left(1-2N\right)Ng^{3} + \frac{3}{8}\left(1-2N\right)Ng^{2}h \\ &+ \frac{3}{16}\left(1-2N\right)Ngh^{2} + Ng\right)L + \left(\frac{1}{8}N\left(2N+1\right)g^{3} + \frac{1}{4}\left(N-2N^{2}\right)g^{2}h \\ &+ \frac{g^{2}}{2}N + \frac{1}{8}N\left(8N^{2} - 6N + 1\right)gh^{2} + \frac{1}{2}(1-2N)Ngh\right)L^{2} \\ &+ \left(-\frac{1}{6}\left(N-2\right)Ng^{3} + \frac{2}{3}\left(1-2N\right)Ng^{2}h + \frac{1}{6}N\left(6N^{2} - 7N + 2\right)gh^{2}\right)L^{3}, \end{split}$$
(16)

where

$$L \equiv \ln\left[\frac{\sigma}{\mu}\right],\tag{17}$$

 μ being the mass scale that is introduced to keep the dimensions of the relevant quantities unchanged, and

$$A^{(0)} = 1, \quad A^{(1)} = -\frac{N}{2}g,$$

$$A^{(3)} = -\frac{1}{96} \left(28\zeta \left(3\right) - 9\right) N \left(2N - 1\right) \left(gh^2 + g^3 + 2g^2h\right),$$
(18)

where ζ (3) \simeq 1.202 is known as Apéri constant.

3. Improvement of effective potential for the GN model

In this section we compute the improvement of effective potential of the model defined by the Lagrangian (6). We start with

$$V_{\rm eff}^{I}(\sigma) = \frac{\sigma^2}{2g\pi} S_{\rm eff}^{I}(\sigma; g, h, L), \qquad (19)$$

where $S_{\text{eff}}^{\text{I}}$ is a function that remains to be determined. On dimensional grounds, we can assume the following *Ansatz*,

$$S_{\text{eff}}^{I} = A(g,h) + B(g,h)L + C(g,h)L^{2} + D(g,h)L^{3},$$
(20)

where *L* is given by Eq. (17), and the coefficients *A*, *B*, *C* and *D* are functions only of the (dimensionless) coupling constants. The main idea behind the method is the observation that the coefficients in (20) are not all independent, since changes in μ must be compensated for by changes in the other parameters, according to the renormalization group. This is the same as saying that the effective potential has to satisfy a RGE. Following the procedure in [5,8,10], and using the conventions given in [20] and quoted in the last section, we can write the RGE for S_{eff}^{I} in the form

$$\left[-\left(1+\gamma_{\sigma}\left(g,h\right)\right)\frac{\partial}{\partial L}+\beta_{g}\left(g,h\right)\frac{\partial}{\partial g}+\beta_{h}\left(g,h\right)\frac{\partial}{\partial h}+\gamma_{R}\left(g,h\right)\right]S_{\text{eff}}^{I}\left(\sigma;g,h,L\right)=0,$$
(21)

where the renormalization group functions are defined by equations (7), (9), (11) and (13).

One should note, at this point, that these functions were computed [20] in the MS scheme. In principle, they should be adapted to a different scheme for our applications – however, as discussed in [8], this is not necessary when UV divergences appear at second or higher loop level, as it is the present case. Therefore, this issue does not have to be dealt with and, for our purposes, we can directly apply the renormalization group equations obtained in [20] for the RGE improvement.

If we use the *Ansatz* in Eq. (20) together with Eq. (21), it is possible to calculate recursively, order by order in the coupling constants, the functions A(g, h), B(g, h), C(g, h) and D(g, h). In particular, A(g, h) is fixed by the tree-level effective potential, Eq. (18), in the form

$$A(g,h) = A^{(0)} + A^{(1)} + A^{(3)},$$
(22)

where $A^{(i)}$ with i = 0, 1, 3 are known functions, and again the superscript represents the global power of coupling constants in each term. Following the same pattern, we want to calculate the remaining functions order by order in coupling constants, so we also write,

$$B(g,h) = B^{(0)} + B^{(1)} + B^{(2)} + B^{(3)} + B^{(4)} + B^{(5)} + B^{(6)} + \cdots,$$
(23)

$$C(g,h) = C^{(0)} + C^{(1)} + C^{(2)} + C^{(3)} + C^{(4)} + C^{(5)} + C^{(6)} + \cdots,$$
(24)

$$D(g,h) = D^{(0)} + D^{(1)} + D^{(2)} + D^{(3)} + D^{(4)} + D^{(5)} + D^{(6)} + \cdots$$
(25)

Terms of $\mathcal{O}(L^0)$ in the RGE correspond to the function B(g, h) in the Ansatz (20). These can be calculated from our knowledge of A(g, h) and the renormalization group functions. To do that, we substitute (20) into (21) and separate the terms proportional to L^0 , obtaining the following expression,

$$-(1+\gamma_{\sigma}(g,h))B(g,h) + \left[\beta_{g}(g,h)\frac{\partial}{\partial g} + \beta_{h}(g,h)\frac{\partial}{\partial h} + \gamma_{R}(g,h)\right]A(g,h) = 0.$$
(26)

Substituting (22) and (23), together with the renormalization group functions, Eqs. (7), (9), (11) and (13), into (26) leads us to the following expression,

A.G. Quinto, R. Vega Monroy and A.F. Ferrari

Nuclear Physics B 984 (2022) 115959

$$-\left(1+\gamma_{\sigma}^{(1)}+\gamma_{\sigma}^{(2)}+\gamma_{\sigma}^{(3)}\right)\left(B^{(0)}+B^{(1)}+B^{(2)}+B^{(3)}+B^{(4)}+...\right)+\\+\left[\left(\beta_{g}^{(2)}+\beta_{g}^{(3)}+\beta_{g}^{(4)}\right)\frac{\partial}{\partial g}+\left(\beta_{h}^{(2)}+\beta_{h}^{(3)}+\beta_{h}^{(4)}\right)\frac{\partial}{\partial h}+\right.\\+\left.\gamma_{R}^{(1)}+\gamma_{R}^{(3)}\right]\left(A^{(0)}+A^{(1)}+A^{(3)}\right)=0,$$
(27)

and from the previous equation, we can obtain,

$$B^{(0)} = 0, (28a)$$

$$B^{(1)} = -\gamma_{\sigma}^{(1)}B^{(0)} + \gamma_{R}^{(1)}A^{(0)} = Ng,$$
(28b)

$$B^{(2)} = -\gamma_{\sigma}^{(2)} B^{(0)} - \gamma_{\sigma}^{(1)} B^{(1)} + \left[\beta_{g}^{(2)} \frac{\partial}{\partial g} + \beta_{h}^{(2)} \frac{\partial}{\partial h} + \gamma_{R}^{(1)}\right] A^{(1)} = 0,$$
(28c)

$$B^{(3)} = -\gamma_{\sigma}^{(3)}B^{(0)} - \gamma_{\sigma}^{(2)}B^{(1)} - \gamma_{\sigma}^{(1)}B^{(2)} + \left[\beta_{g}^{(3)}\frac{\partial}{\partial g} + \beta_{h}^{(3)}\frac{\partial}{\partial h}\right]A^{(1)} + \gamma_{R}^{(3)}A^{(0)}$$

$$= \frac{3}{16}\left(1 - 2N\right)N\left\{g^{3} + 2g^{2}h + gh^{2}\right\},$$
 (28d)

$$B^{(4)} = -\gamma_{\sigma}^{(3)} B^{(1)} - \gamma_{\sigma}^{(2)} B^{(2)} - \gamma_{\sigma}^{(1)} B^{(3)} + \left[\beta_{g}^{(4)} \frac{\partial}{\partial g} + \beta_{h}^{(4)} \frac{\partial}{\partial h} + \gamma_{R}^{(3)}\right] A^{(1)} + \left[\beta_{g}^{(2)} \frac{\partial}{\partial g} + \beta_{h}^{(2)} \frac{\partial}{\partial h} + \gamma_{R}^{(1)}\right] A^{(3)} = \frac{1}{48} N (2N - 1) \left\{ \left[-42\zeta (3) + (28\zeta (3) - 9) N + 9\right] g^{4} + \left[-126\zeta (3) + (112\zeta (3) - 27) N + 27\right] g^{3} h + \left[-126\zeta (3) + (140\zeta (3) - 27) N + 27\right] g^{2} h^{2} + \left[-42\zeta (3) + (56\zeta (3) - 9) N + 9\right] gh^{3} \right\},$$
(28e)

$$\begin{split} B^{(5)} &= -\gamma_{\sigma}^{(3)}B^{(2)} - \gamma_{\sigma}^{(2)}B^{(3)} - \gamma_{\sigma}^{(1)}B^{(4)} + \left[\beta_{g}^{(3)}\frac{\partial}{\partial g} + \beta_{h}^{(3)}\frac{\partial}{\partial h}\right]A^{(3)} \\ &= -\frac{7}{96}\zeta \left(3\right)\left(4N^{2} - 1\right)g^{5} \\ &- N\left(2N - 1\right)\left\{\frac{1}{48}\left(14\zeta \left(3\right) + \left(28\zeta \left(3\right) - 9\right)N^{2} + \left(9 - 28\zeta \left(3\right)\right)N\right)g^{4}h \right. \\ &+ \frac{1}{48}\left(21\zeta \left(3\right) + \left(112\zeta \left(3\right) - 27\right)N^{2} - 9\left(14\zeta \left(3\right) - 3\right)N\right)g^{3}h^{2} \\ &+ \frac{1}{48}\left(14\zeta \left(3\right) + \left(140\zeta \left(3\right) - 27\right)N^{2} + \left(27 - 140\zeta \left(3\right)\right)N\right)g^{2}h^{3} \\ &+ \frac{1}{96}\left(7\zeta \left(3\right) + 2\left(56\zeta \left(3\right) - 9\right)N^{2} + \left(18 - 98\zeta \left(3\right)\right)N\right)gh^{4}\right\}, \end{split}$$
(28f)
$$B^{(6)} &= -\gamma_{\sigma}^{(3)}B^{(3)} - \gamma_{\sigma}^{(2)}B^{(4)} - \gamma_{\sigma}^{(1)}B^{(5)} + \left[\beta_{g}^{(4)}\frac{\partial}{\partial g} + \beta_{h}^{(4)}\frac{\partial}{\partial h} + \gamma_{R}^{(3)}\right]A^{(3)}, \\ &= N\left(2N - 1\right)\left\{\frac{1}{768}\left(-182\zeta \left(3\right) + 2\left(56\zeta \left(3\right) - 9\right)N^{2} + \left(28\zeta \left(3\right) - 27\right)N + 45\right)g^{6} \right. \end{split}$$

$$+\frac{1}{768} \left(-910\zeta (3) + 2(196\zeta (3) - 9)N^{2} + 3(224\zeta (3) - 69)N + 225\right)g^{5}h + \frac{1}{384} \left(-910\zeta (3) + 8(28\zeta (3) - 9)N^{3} - 42(8\zeta (3) - 3)N^{2} + (1204\zeta (3) - 279)N + 225\right)g^{4}h^{2} + \frac{1}{384} \left(-910\zeta (3) + 8(112\zeta (3) - 27)N^{3} + (342 - 1624\zeta (3))N^{2} + (1736\zeta (3) - 351)N + 225\right)g^{3}h^{3} + \frac{1}{768} \left(-910\zeta (3) + 16(140\zeta (3) - 27)N^{3} + (630 - 3472\zeta (3))N^{2} + 9(252\zeta (3) - 47)N + 225\right)g^{2}h^{4} + \frac{1}{768} \left(-182\zeta (3) + 16(56\zeta (3) - 9)N^{3} - 6(196\zeta (3) - 33)N^{2} + (560\zeta (3) - 99)N + 45\right)gh^{5}\right\}.$$
(28g)

For the purpose of this paper, we will only consider terms up to sixth order in the coupling constants because we only know the β function up to four order.

Terms of $\mathcal{O}(L)$ in the RGE will lead to the calculation of the C's in (24) from the knowledge we already have from the perturbative calculations, as well as the B's that we just obtained. Repeating the same procedure as before, we find the following results,

$$C^{(0)} = C^{(1)} = 0, (29a)$$

$$C^{(2)} = \frac{N}{2}g^2 + \frac{1}{2}\left(N - 2N^2\right)gh$$
(29b)

$$C^{(3)} = \frac{1}{8}N(2N+1)g^{3} + \frac{1}{4}(N-2N^{2})g^{2}h + \frac{1}{8}N(8N^{2}-6N+1)gh^{2}, \qquad (29c)$$

$$C^{(4)} = \frac{1}{8}N(2N^{2}-5N+3)g^{4} + \frac{1}{8}N(8N^{2}-22N+9)g^{3}h + \frac{1}{8}N(22N^{2}-29N+9)g^{2}h^{2} + \frac{1}{8}N(-8N^{3}+16N^{2}-12N+3)gh^{3}, \qquad (29d)$$

$$C^{(5)} = \frac{1}{384}N(21(32\zeta(3)-5)-24(28\zeta(3)-9)N^{3}+224(10\zeta(3)-3)N^{2} + (540-2296\zeta(3))N)g^{5}$$

$$-N(2N-1)\left\{\frac{1}{96}\left(21(32\zeta(3)-5)+8(56\zeta(3)-15)N^{2}-4(287\zeta(3)-66)N\right)g^{4}h\right.\\\left.+\frac{1}{64}\left(21(32\zeta(3)-5)+8(77\zeta(3)-15)N^{2}-6(224\zeta(3)-33)N\right)g^{3}h^{2}+\frac{1}{96}\left(21(32\zeta(3)-5)+12(70\zeta(3)-1)N^{2}-44(35\zeta(3)-3)N\right)g^{2}h^{3}-\frac{1}{384}\left(-672\zeta(3)+192N^{3}-4(280\zeta(3)+51)N^{2}-44(35\zeta(3)-3)N\right)g^{2}h^{3}-\frac{1}{384}\left(-672\zeta(3)+192N^{3}-4(280\zeta(3)+51)N^{2}-44(35\zeta(3)-3)N\right)g^{2}h^{3}-\frac{1}{384}\left(-672\zeta(3)+192N^{3}-4(280\zeta(3)+51)N^{2}-44(35\zeta(3)-3)N\right)g^{2}h^{3}-\frac{1}{384}\left(-672\zeta(3)+192N^{3}-4(280\zeta(3)+51)N^{2}-44(35\zeta(3)-3)N\right)g^{2}h^{3}-\frac{1}{384}\left(-672\zeta(3)+192N^{3}-4(280\zeta(3)+51)N^{2}-44(35\zeta(3)-3)N\right)g^{2}h^{3}-\frac{1}{384}\left(-672\zeta(3)+192N^{3}-4(280\zeta(3)+51)N^{2}-44(35\zeta(3)-3)N\right)g^{2}h^{3}-\frac{1}{384}\left(-672\zeta(3)+192N^{3}-4(280\zeta(3)+51)N^{2}-44(35\zeta(3)-3)N\right)g^{2}h^{3}-\frac{1}{384}\left(-672\zeta(3)+192N^{3}-4(280\zeta(3)+51)N^{2}-44(35\zeta(3)-3)N\right)g^{2}h^{3}-\frac{1}{384}\left(-672\zeta(3)+192N^{3}-4(280\zeta(3)+51)N^{2}-44(35\zeta(3)+51$$

$$+ 2 (868\zeta (3) - 33) N + 105) gh^{4} \bigg\},$$

$$(29e) C^{(6)} = \frac{1}{1536} N \left(448\zeta (3) + 96 (14\zeta (3) - 1) N^{3} + (60 - 2016\zeta (3)) N^{2} - 32 (7\zeta (3) + 6) N + 141) g^{6} + N (2N - 1) \bigg\{ \frac{1}{1536} \left(-5 (448\zeta (3) + 141) + 96 (28\zeta (3) - 9) N^{3} + (2244 - 5152\zeta (3)) N^{2} + (4816\zeta (3) - 996) N \right) g^{5}h + \frac{1}{768} \left(-5 (448\zeta (3) + 141) + 24 (308\zeta (3) - 87) N^{3} + (4656 - 18032\zeta (3)) N^{2} + 2 (6496\zeta (3) - 771) N \right) g^{4}h^{2} + \frac{1}{768} \left(-5 (448\zeta (3) + 141) + 40 (392\zeta (3) - 87) N^{3} + (6036 - 35280\zeta (3)) N^{2} + 72 (294\zeta (3) - 29) N \right) g^{3}h^{3} + \frac{1}{1536} \left(-5 (448\zeta (3) + 141) + 16 (1820\zeta (3) - 183) N^{3} - 112 (508\zeta (3) - 57) N^{2} + (29344\zeta (3) - 2634) N \right) g^{2}h^{4} - \frac{1}{1536} \left(448\zeta (3) + 768N^{4} - 112 (88\zeta (3) + 3) N^{3} + 4 (4144\zeta (3) - 285) N^{2} + (636 - 7504\zeta (3)) N + 141 \right) gh^{5} \bigg\},$$

$$(29e)$$

Going to $\mathcal{O}(L^2)$ in the RGE, we can find all the *D*'s in (25), and the result is,

$$D^{(0)} = D^{(1)} = D^{(2)} = 0 (30a)$$

$$D^{(3)} = -\frac{1}{6}(N-2)Ng^3 + \frac{2}{3}(1-2N)Ng^2h + \frac{1}{6}N\left(6N^2 - 7n + 2\right)gh^2$$
(30b)

$$D^{(4)} = \frac{1}{6} \left(-N^3 + 2N^2 + N \right) g^4 - \frac{1}{4} N \left(2N^2 + 3N - 2 \right) g^3 h$$

+ $\frac{1}{2} N \left(6N^2 - 5N + 1 \right) g^2 h^2 + \frac{1}{12} N \left(-28N^3 + 40N^2 - 17N + 2 \right) g h^3$ (30c)
$$D^{(5)} = \frac{1}{96} N \left(-24N^3 + 94N^2 - 107N + 57 \right) g^5$$

+ $\frac{1}{48} N \left(-48N^3 + 206N^2 - 319N + 114 \right) g^4 h$

$$+\frac{1}{16}N\left(-30N^{3}+211N^{2}-212N+57\right)g^{3}h^{2}$$

+
$$\frac{1}{48}N\left(-468N^{3}+836N^{2}-529N+114\right)g^{2}h^{3}$$

+
$$\frac{1}{96}N\left(384N^{4}-828N^{3}+724N^{2}-317N+57\right)gh^{4},$$
 (30d)

A.G. Quinto, R. Vega Monroy and A.F. Ferrari

1

$$D^{(6)} = \frac{1}{288} N \left(840\zeta (3) + 24 (28\zeta (3) - 9) N^4 + (948 - 3080\zeta (3)) N^3 + 52 (98\zeta (3) - 27) N^2 + (786 - 3542\zeta (3)) N - 93g^6 \right) + N (2N - 1) \left\{ \frac{1}{96} \left(-1400\zeta (3) + 2 (364\zeta (3) - 99) N^3 + (724 - 2828\zeta (3)) N^2 + (3542\zeta (3) - 766) N + 155 \right) g^5 h + \frac{1}{144} \left(-4200\zeta (3) + 15 (196\zeta (3) - 45) N^3 + (2118 - 10612\zeta (3)) N^2 + 14 (853\zeta (3) - 114) N + 465 \right) g^4 h^2 + \frac{1}{144} \left(-4200\zeta (3) + (4116\zeta (3) - 699) N^3 - 22 (602\zeta (3) - 39) N^2 + 2 (6629\zeta (3) - 447) N + 465 \right) g^3 h^3 + \frac{1}{96} \left(-1400\zeta (3) + 2 (980\zeta (3) + 263) N^3 - 4 (1365\zeta (3) + 134) N^2 + (4858\zeta (3) - 64) N + 155 \right) g^2 h^4 - \frac{1}{288} \left(840\zeta (3) + 864N^4 - 1680 (\zeta (3) + 1) N^3 + 44 (91\zeta (3) + 24) N^2 - 2 (1589\zeta (3) + 51) N - 93 \right) gh^5 \right\}.$$

Finally, with the values of A, B, C and D that have been obtained, we obtain $V_{\text{eff}}^{I}(\sigma)$, which we call the improved effective potential, since it contains higher-orders (in the coupling constants) terms that were obtained from the RGE, and beyond what can be obtained by direct loop calculation, as presented in Sec. 2. Notice that it is possible to obtain the unimproved version of the effective potential, $V_{\text{eff}}^U(\sigma)$, that was calculated up to three loop order in [20] by setting $B_4 = B_5 = B_6 = 0, C_4 = C_5 = C_6 = 0$ and $D_4 = D_5 = D_6 = 0$. This is a proof of the consistency of our calculations.

4. Dynamical symmetric breaking

We start this section analyzing the behavior of the DSB for the unimproved and improved versions of the effective potential, Eq. (15). First, one has to recognize that the effective potentials that we computed actually correspond to the regularized effective potential, and we still need to fix a finite renormalization constant that is introduced via

$$V_{\text{eff},\boldsymbol{R}}^{U/I}(\sigma) = V_{\text{eff}}^{U/I}(\sigma) + \sigma^2 \rho, \qquad (31)$$

where ρ can be fixed with the Coleman-Weinberg (CW) [4] condition,

$$\left. \frac{d^2}{d\sigma^2} V_{\text{eff},\boldsymbol{R}}^{U/I}(\sigma) \right|_{\sigma=\mu} = \frac{1}{g}.$$
(32)

The second step is to enforce that $V_{\text{eff}, \mathbf{R}}^{U/I}(\sigma)$ has a minimum at $\sigma = \mu$. This is done imposing the condition,

$$\left. \frac{d}{d\sigma} V_{\text{eff}R}^{U/I}(\sigma) \right|_{\sigma=\mu} = 0, \tag{33}$$

together with

$$m_{\sigma}^{2} = \frac{d^{2}}{d\sigma^{2}} V_{\text{eff},\boldsymbol{R}}^{U/I}(\sigma) \bigg|_{\sigma=\mu} = \frac{1}{g} > 0,$$
(34)

where m_{σ}^2 is the mass generated by radiative corrections for the σ scalar field. It is interesting to notice that, here, this last condition (34) is actually equivalent to the CW condition, that is to say, Eq. (34) is automatically satisfied once (32) is enforced. The same does not happen in other models that were studied within this approach, such as [8,11,15,28], where Eq. (34) provides an additional selection rule to be considered when looking into solutions for Eq. (33).

From a computational point of view, since we want to study the general properties of the DSB mechanism in this model for a wide range of the values of its coupling constants, we will use Eq. (33) to fix the value of the constant g^I as a function of h and N, which will remain as free parameters. Also, at this point, the rescaling $g \rightarrow g/\pi$ and $h \rightarrow h/\pi$ suggested in [20] was implemented. Upon explicit calculation, Eq. (33) turns out to be a polynomial equation in g^I , and among its solutions we look for those which are real and positive, and which lie in the perturbative regime, g < 1.

To analyze the DSB in our model both for the unimproved and improved cases, we created a program in *Mathematica*[©] to systematically apply the previous steps for arbitrary values of the free parameters. In other words: for any reasonable value of h and N, we apply the CW condition, Eq. (32), to fix the renormalization constant ρ , then we use Eq. (33) to find solutions of g in terms of h and N, from which we separate the physical solutions that are real and positive, and also satisfy g < 1 to ensure we are within the perturbative regime. Any solution with g > 1 is discarded as nonphysical, since our approach is inherently perturbative. This procedure is applied both for the unimproved and improved regularized effective potentials, for the sake of comparing both cases, and we denote as g^I the value of the coupling constant g obtained with the improved potential, and g^U with the unimproved one.

As a first step, the parameters space in which the DSB is operational was found by scanning the whole parameter space determined by $0 \le h \le 1$ and $0 \le N \le 1000$, and obtaining a region plot showing where the DSB occurs (i.e., the region where the previously explained procedure yields consistent minima away from the origin). These plots are presented in the Fig. 1, both for the unimproved (Fig. 1a) and improved (Fig. 1b) cases. As we can see, the parameter space for which the DSB is possible in the improved case is much smaller than the unimproved one, which is consistent with previous results in this type of studies, for example in three and four dimensional space-time models [8,9,15].

We also observed the existence of more than one possible solution for g^I and g^U for a given value of h and N. For this, the coupling constants for both cases were plotted as a function of h in the interval of $0 \le h \le 0.8$ for different fixed values of N, as shown in Fig. 2.

It is interesting to note that for N = 3 (Fig. 2a), there is a single solution for g in both cases. Also, we note that there is a very small difference between g^I and g^U for an interval of values of $0 \le h \le 0.1$. However, we can consider an example where it is possible to observe the behavior between the minimum of improved and unimproved effective potentials, for the values of $g^I = 0.9073$ and $g^U = 0.9579$ respectively, corresponding to N = 3 and h = 0.05, as we shown in the Fig. 3.

On the other hand, if we analyze the cases N = 10, N = 20, and N = 30, which are shown in Figs. 2b to 2d, we observe that they present more than one value for g^I , while g^U continues with a single value. We note that a set of values of g^I only appear for small values of h and these tend to decrease as N increases. To observe the effects of these values on the minimum of potentials,

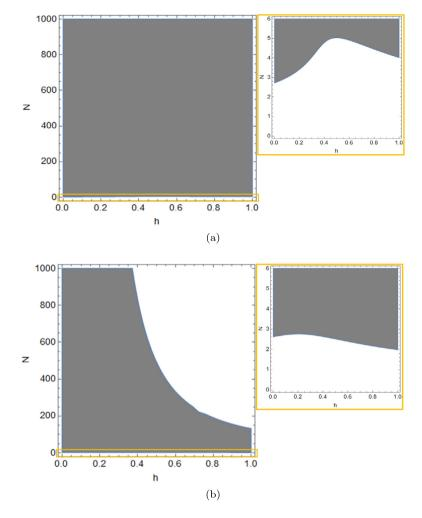


Fig. 1. The region plots of N vs. h showing the parameter space in which it is possible to find the values of the improved and unimproved coupling constants, g^I and g^U , respectively, in which the effective potential leads to consistent perturbative DSB. The Fig. 1a is for the unimproved case and the Fig. 1b is for the improved case.

we consider an example where N = 10, h = 0.06, $g_1^I = 0.6771$, $g_2^I = 0.3554$ and $g^U = 0.3610$, as we shown in Fig. 4. We observe that there is not much difference in the minimum of the effective potential for the values of g_2^I and g^U considered in this example. Finally, the plot in Fig. 4 also exemplifies the fact that, for several of the solutions defined by g^U and g^I , the point $\sigma = \mu$ is actual a meta-stable local minima, and not the global minima, which actually appears for $0 < \sigma < \mu$.

It is interesting to note the deep differences in the general properties of the DSB mechanism, and quantitative aspects of the mechanism, in the case of the improved effective potential. We also point out that our results are in general compatible with the results obtained in three and four dimensional space-time models, where the improved effective potential was also calculated from the RGE, in the approximation of leading logarithms [6-10,15,28].

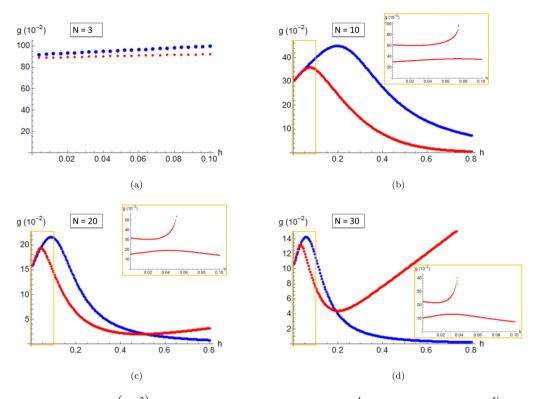


Fig. 2. The graphs of $g(10^{-2})$ vs. *h* represent the behavior of the improved, g^I (red line), and unimproved, g^U (blue line) coupling constants as a function of *h* for certain values of *N* (N = 3, N = 10, N = 20 and N = 30). In Fig. 2a, the graph that describes the behavior of the coupling constants as a function of *h* is shown for the case N = 3, we can note that in this particular case, there are only unique solutions for the values of g^I and g^U for an interval of values of $0 \le h \le 0.1$. On the other hand, in the graphs presented in the Figs. 2b - 2d, we observe two possible values for g^I , where the second solution only appears for small values of *h* decreases as *N* increases.

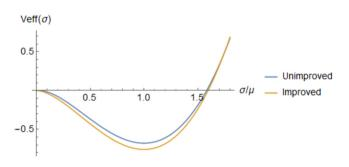


Fig. 3. The graph of $V_{\text{eff}}^{U/I}(\sigma)$ vs. σ/μ , where the behaviors of the minimum of improved (yellow) and unimproved (blue) effective potentials are compared for the values of $g^I = 0.9073$ and $g^U = 0.9579$, respectively, which were obtained from the region plot, Fig. 1, when we take the values of h = 0.05 and N = 3. These values are replaced in the unimproved and improved effective potentials, Eqs. (15) and (19) respectively, and these are evaluated in the interval $0 \le \sigma/\mu \le 1.8$.

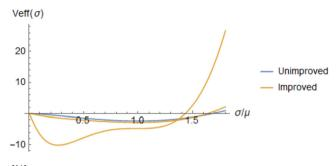


Fig. 4. The graph of $V_{\text{eff}}^{U/I}(\sigma)$ vs. σ/μ , where the minima of the effective potentials are compared for the unimproved (blue) and improved (yellow) cases. We can see the presence of two improved and one unimproved effective potentials, this is due to the presence of two possible solutions for the improved case (see figure (2b)), $g_1^I = 0.6771$ and $g_2^I = 0.3554$, and a single solution for the unimproved case $g^U = 0.3610$. In both cases, these solutions are related to the minimum of the effective potential for values of N = 10 and h = 0.06. These values were substituted in the Eqs. (15) and (19) which were evaluated in the interval $0 \le \sigma/\mu \le 1.8$.

We close this section by pointing out the fact that common artifacts of the perturbative calculation of the effective potential are non-convexity and even instabilities (i.e., the potential not being bounded from below). One notable case of this last problem is the so-called conformal limit of the Standard Model, where the inclusion of the top quark contribution to the one loop perturbative effective potential lead to an unstable potential, a problem that was solved by summing up the leading logs corrections using the RGE [11]. Additional improvements of this idea were further developed, and actually led to a calculation of the Higgs mass of $M_H = 141$ GeV, not far from the experimental value of 125 GeV [14]. We can also quote [29,30] for showing how an improved calculation of the effective potential may cure these ailments.

5. Conclusions

In this paper we have studied the behavior of the unimproved and improved effective potential in a massless (1 + 1) dimensional Gross-Neveu model with N fermions fields. We have observed that the improvement of the effective potential, which we calculated up to the sixth power of the coupling constants, leads to different results in comparison with the unimproved case. As a general rule, the use of the RGE allows us to obtain higher order corrections to the effective potential, based on the knowledge of the renormalization group functions calculated up to some loop level (three in the case we considered here [20]), and this could lead to a better understanding of the DSB mechanism.

We notice that the improvement that we have performed in this work has not been able to fully avoid such problems of the perturbative effective potential. We can see in Fig. 4 one of the improved potentials failing to be convex in the region between two local minima. These potentials might also become unstable for larger values of σ . We believe this comes from the fact that we were able to sum up only contributions up to six loop order in the $V_{\text{eff}}^{I}(\sigma)$. A different summation scheme, closer to the one adopted in [11,28], might allow for summing up infinite sub-series of higher loop order contributions to $V_{\text{eff}}^{I}(\sigma)$, and that would probably eliminate at least some of these problems. This is one topic we want to discuss in a future work.

Another interesting perspective is to incorporate a term associated with the chemical potential: usually this appears as a mass parameter associated with fermions, and it was not considered in the model studied here, since the RGE improvement is simpler when the starting Lagrangian is scale invariant. It has been reported in the literature that the chemical potential is a key ingredient in the study of the polyacetylene properties, corresponding for example to the doping concentration, as discussed in [2,31–34] up to one loop order. Therefore, the idea would be to observe the behavior of the effective potential when it has an explicit dependence on the chemical potential at higher loop orders. This problem would involve a multi-scale approach to the RGE improvement, as discussed, for example, in [35,36]. The presence of a dimensional constant in the starting Lagrangian leads to the appearance of two independent logarithms in the perturbative expression for the effective potential since there would be, in general, contributions involving also $\ln\left[\frac{m}{\mu}\right]$, with *m* the fermion mass, related to the chemical potential. That is another topic we intent to investigate further.

CRediT authorship contribution statement

A.G. Quinto: Conceptualization, Methodology, Software, Writing – original draft. **R. Vega Monroy:** Investigation, Visualization. **A.F. Ferrari:** Data curation, Software, Validation, Writing – review & editing.

Declaration of competing interest

The authors declare that they have no known competing financial interests or personal relationships that could have appeared to influence the work reported in this paper.

Data availability

Data will be made available on request.

Acknowledgements

The authors would like to thank André Lehum for his comments about the manuscript, as well as the referee that provided very insightful comments that helped us to improve our paper. This work was partially supported by *Fondo Nacional de Financiamiento para la Ciencia, la Tecnología y la Innovación "Francisco José de Caldas", Minciencias* grant No. 848-2019 (AGQ) and by *Conselho Nacional de Desenvolvimento Científico e Tecnológico* (CNPq), grant 305967/2020-7 (AFF).

Appendix A. Supplementary material

Supplementary material related to this article can be found online at https://doi.org/10.1016/ j.nuclphysb.2022.115959.

References

- David J. Gross, Andre Neveu, Dynamical symmetry breaking in asymptotically free field theories, Phys. Rev. D 10 (1974) 3235–3253.
- [2] Alan Chodos, Hisakazu Minakata, The Gross-Neveu model as an effective theory for polyacetylene, Phys. Lett. A 191 (1994) 39.
- [3] D.K. Campbell, A.R. Bishop, Soliton excitations in polyacetylene and relativistic field theory models, Nucl. Phys. B 200 (1982) 297–328.

- [4] Coleman Sidney, Weinberg Erick, Radiative corrections as the origin of spontaneous symmetry breaking, Phys. Rev. D 7 (Mar 1973) 1888–1910.
- [5] M.R. Ahmady, V. Elias, D.G.C. McKeon, A. Squires, T.G. Steele, Renormalization-group improvement of effective actions beyond summation of leading logarithms, Nucl. Phys. B 655 (3) (2003) 221–249.
- [6] V. Elias, R.B. Mann, D.G.C. McKeon, T.G. Steele, Higher order stability of a radiatively induced 220 gev Higgs mass, Phys. Rev. D 72 (3) (Aug 2005) 037902.
- [7] Huan Souza, L. Ibiapina Bevilaqua, A.C. Lehum, Renormalization group improvement of the effective potential in six dimensions, Phys. Rev. D 102 (4) (2020) 045004.
- [8] A.G. Quinto, A.F. Ferrari, A.C. Lehum, Renormalization group improvement and dynamical breaking of symmetry in a supersymmetric Chern-Simons-matter model, Nucl. Phys. B 907 (2016) 664–677.
- [9] A.G. Dias, J.D. Gomez, A.A. Natale, A.G. Quinto, A.F. Ferrari, Non-perturbative fixed points and renormalization group improved effective potential, Phys. Lett. B 739 (2014) 8–12.
- [10] F.A. Chishtie, V. Elias, R.B. Mann, D.G.C. Mckeon, T.G. Steele, On the standard approach to renormalization group improvement, Int. J. Mod. Phys. E 16 (06) (2007) 1681–1685.
- [11] V. Elias, R.B. Mann, D.G.C. McKeon, T.G. Steele, Radiative electroweak symmetry breaking revisited, Phys. Rev. Lett. 91 (Dec 2003) 251601.
- [12] F.A. Chishtie, V. Elias, R.B. Mann, D.G.C. McKeon, T.G. Steele, Stability of subsequent-to-leading-logarithm corrections to the effective potential for radiative electroweak symmetry breaking, Nucl. Phys. B 743 (1–2) (2006) 104–132.
- [13] F.A. Chishtie, T. Hanif, J. Jia, R.B. Mann, D.G.C. McKeon, T.N. Sherry, T.G. Steele, Can the renormalization group improved effective potential be used to estimate the Higgs mass in the conformal limit of the standard model?, Phys. Rev. D 83 (May 2011) 105009.
- [14] T.G. Steele, Zhi-Wei Wang, Is radiative electroweak symmetry breaking consistent with a 125 gev Higgs mass?, Phys. Rev. Lett. 110 (Apr 2013) 151601.
- [15] A.G. Quinto, R. Vega Monroy, A.F. Ferrari, A.C. Lehum, Effective Potential and Dynamical Symmetry Breaking up to Five Loops in a Massless Abelian Higgs Model, November 2021.
- [16] C.K. Chiang, C.R. Fincher, Y.W. Park, A.J. Heeger, H. Shirakawa, E.J. Louis, S.C. Gau, Alan G. MacDiarmid, Electrical conductivity in doped polyacetylene, Phys. Rev. Lett. 39 (Oct 1977) 1098–1101.
- [17] Hajime Takayama, Y.R. Lin-Liu, Kazumi Maki, Continuum model for solitons in polyacetylene, Phys. Rev. B 21 (Mar 1980) 2388–2393.
- [18] B. Horovitz, Infrared activity of Peierls systems and application to polyacetylene, Solid State Commun. 88 (1993) 983–988.
- [19] W.P. Su, J.R. Schrieffer, A.J. Heeger, Solitons in polyacetylene, Phys. Rev. Lett. 42 (Jun 1979) 1698–1701.
- [20] Cristina Luperini, Paolo Rossi, Three loop beta function(s) and effective potential in the Gross-Neveu model, Ann. Phys. 212 (1991) 371–401.
- [21] Jean-Paul Blaizot, Ramon Mendez-Galain, Nicolas Wschebor, The Gross-Neveu model at finite temperature at next to leading order in the 1 / n expansion, Ann. Phys. 307 (2003) 209–271.
- [22] U. Wolff, The phase diagram of the infinite N Gross-Neveu model at finite temperature and chemical potential Phys. Lett. B 157 (1985) 303–308.
- [23] Laurin Pannullo, Julian Lenz, Marc Wagner, Björn Wellegehausen, Andreas Wipf, Inhomogeneous phases in the 1+1 dimensional Gross-Neveu model at finite number of fermion flavors, Acta Phys. Pol. Suppl. 13 (2020) 127.
- [24] Laurin Pannullo, Julian Lenz, Marc Wagner, Björn Wellegehausen, Andreas Wipf, Lattice investigation of the phase diagram of the 1+1 dimensional Gross-Neveu model at finite number of fermion flavors, PoS LATTICE2019 (2019) 063.
- [25] Julian Lenz, Laurin Pannullo, Marc Wagner, Björn Wellegehausen, Andreas Wipf, Inhomogeneous phases in the Gross-Neveu model in 1+1 dimensions at finite number of flavors, Phys. Rev. D 101 (9) (2020) 094512.
- [26] Julian J. Lenz, Laurin Pannullo, Marc Wagner, Björn H. Wellegehausen, Andreas Wipf, Baryons in the Gross-Neveu model in 1+1 dimensions at finite number of flavors, Phys. Rev. D 102 (11) (2020) 114501.
- [27] Jonas Stoll, Niklas Zorbach, Adrian Koenigstein, Martin J. Steil, Stefan Rechenberger, Bosonic Fluctuations in the (1 + 1)-Dimensional Gross-Neveu(-Yukawa) Model at Varying μ and T and Finite N, 8 2021.
- [28] A.G. Dias, A.F. Ferrari, Renormalization group and conformal symmetry breaking in the Chern-Simons theory coupled to matter, Phys. Rev. D 82 (Oct 2010) 085006.
- [29] Krzysztof A. Meissner, Hermann Nicolai, Conformal symmetry and the standard model, Phys. Lett. B 648 (2007) 312–317.
- [30] Krzysztof A. Meissner, Hermann Nicolai, Renormalization group and effective potential in classically conformal theories, Acta Phys. Pol. B 40 (2009) 2737–2752.

- [31] Heron Caldas, Jean-Loïc Kneur, Marcus Benghi Pinto, Rudnei O. Ramos, Critical dopant concentration in polyacetylene and phase diagram from a continuous four-Fermi model, Phys. Rev. B 77 (2008) 205109.
- [32] Heron Caldas, Asymmetrically doped one-dimensional trans-polymers, Physica B 404 (2009) 3159–3162.
- [33] Heron Caldas, Asymmetrically doped polyacetylene, Nucl. Phys. B 807 (2009) 651-658.
- [34] Jean-Loïc Kneur, Marcus Benghi Pinto, Rudnei O. Ramos, The 2d Gross-Neveu model at finite temperature and density with finite n corrections, Braz. J. Phys. 37 (1b) (2007) 258–264.
- [35] C. Ford, C. Wiesendanger, A multiscale subtraction scheme and partial renormalization group equations in the O(N) symmetric phi**4 theory, Phys. Rev. D 55 (1997) 2202–2217.
- [36] Leonardo Chataignier, Tomislav Prokopec, Michael G. Schmidt, Bogumila Swiezewska, Single-scale renormalisation group improvement of multi-scale effective potentials, J. High Energy Phys. 03 (2018) 014.